

**Bremansu Osa-Andrews** 

PhD, DABCC, NRCC.

**University of Florida** 

October 23, 2024.

Honorarium from QuidelOrtho.

## **Learning Objectives**

At the end of this session, participants will be able to:

- 1. Summarize the CLIA Proficiency Testing Final Rule's historical aspects and other provisions.
- Describe the finalized CLIA requirements pertaining to the nonmicrobiologicalclinical chemistry and immunoassays, including the acceptable limits/ total allowable error.
- 3. Explain some applicable steps laboratorians can take to adhere to the CLIA regulatory changes.
- 4. Describe essential best practices to avoid noncompliance in PT as well as during CLIA inspections.

#### **CLIA 1988**

- "CLIA 88" is the acronym for the Clinical Laboratory Improvement Amendments of 1988.
- On October 31, 1988 (Effective 1992), US congress enacted CLIA 1988 LAW to ensure the **accuracy** and **reliability** of testing in all laboratories that test human samples with the intention of providing information to aid in diagnosis, prevention and treatment of diseases, or the assessment of health in humans.
- The law also requires all such laboratories to be certified by the U.S. Department of Health and Human Services (DHHS) and those laboratories (approximately 35967, as of January 2020) that perform **nonwaived testing** (moderate to high complexity tests to enroll in the DHHS-approved PT program and comply with the PT regulations).

## **Testing complexity and Proficiency testing**

- FDA administers CLIA categories (testing complexity) based on 7 criteria:
  - 1.Knowledge; 2. Training and experience; 3. Reagents and materials preparation; 4. Characteristics of operational steps; 5. Calibration, quality control, and proficiency testing materials; 6. Test system troubleshooting and equipment maintenance.

Each criterion is assigned Levels 1-3 and added up. 12 is the cutoff.

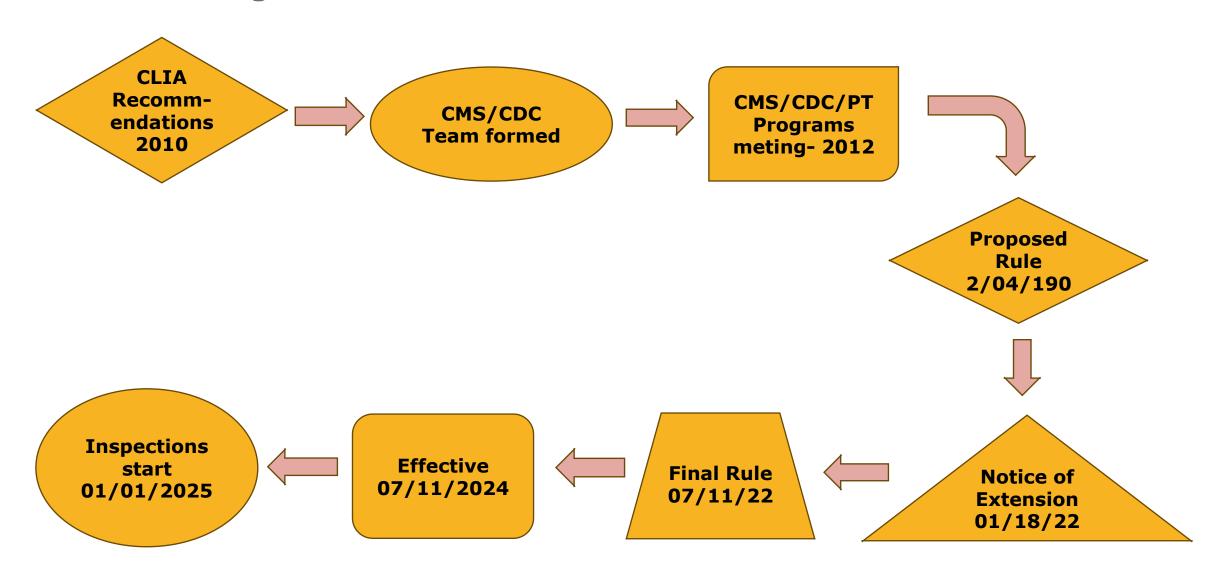
- **Nonwaived testing**: Collectively moderate (</=12) and high complexity testing (>12). The Lab needs a CLIA certificate.
- Manufacturer of Moderate complexity test can then apply for waiver
- Waived tests: Simple tests, Low risk, home use or certificate of waiver (COW), NO CLIA PT required. 142 tests currently have COW.
- **PPM:** Provider-performed microscopy: PPM certificate required.
- Any test not yet CLIA categorized is automatically >12 high complexity.
- "CLIA-exempt" formally refers to a laboratory (not a test system) with stringent state laws.

## **2024 CLIA approved PT programs**

- American Association of Bioanalyst Medical Laboratory Evaluation (AAB-MLE)
- American Proficiency Institute (API)
- ACCUTEST, INC. (One world Accuracy, Vancouver, Canada)
- The College Of American Pathologists SURVEYS
- Commonwealth Of Pennsylvania
- Puerto Rico Proficiency Testing Service Program
- WSLH Proficiency Testing (PT)

CMS 2024 approved list as of 12/19/2023.

# **CLIA** rule at a glance



## **CLIA PT Final Rule: Categories**

Microbiology PT changes

Non-Microbiology PT changes

Addition/Deleti on of Analytes

**Definitions** 

Criteria for Acceptable Performance

Testing of Samples, PT Referral for Waived Tests

Other changes, PT Programs

## **Non-microbiology PT changes**

**Toxicology:** PT programs must provide samples that cover the full range of samples that could occur in patient specimens.

**Immunohematology:** Criteria for acceptable performance for unexpected antibody detection revised from **80%** to **100%**.

### Hematology

- Units of reporting for prothrombin time includes seconds and INR; laboratories must report prothrombin time in the same manner as they report patient results.
- Laboratories performing both cell counts and differentials must enroll and participate in PT for both.
- Criteria for acceptable performance for "cell identification" changed from 90% to 80%.

## **Non-microbiology PT changes: Definitions**

- Peer group: A group of laboratories whose testing process utilizes similar instruments, methodologies, and/or reagent systems and is not to be assigned using the reagent lot number level. Must be >=10 labs.
- Acceptance limit: The symmetrical tolerance (plus and minus) around the target value.
- Target value (>=10 labs)
  - The mean of all participant responses after removal of outliers (>3SD);
  - The mean established by a definitive method or reference method (Eg. HgA1C).
  - For <10 labs, the mean of all participant responses (minus outliers) unless acceptable scientific reasons are available to indicate that such an evaluation is not appropriate. **3-9 lab category.**

## **Analytes added/deleted non-microbiology PT changes**

- Current availability of PT materials and the number of PT programs offering PT.
  - **3 PT** *programs carry the analyte*. 199 initial analytes identified (96 in routine chemistry, 27 in endocrinology, 28 in toxicology, 25 in general immunology, 21 in hematology, 2 for antibody identification).
- Volume of patient testing performed nationwide.
- Threshold: 500000 tests (68 of 81 analytes meet threshold)
- Impact on patient health and/or public health
  - Review of LPGs, critical values and analyte's classification by the FDA. 34 analytes
- Cost and feasibility of implementation
  - Final 29 analytes

# **Non-Microbiology PT Changes: Analytes added**

- 60 LPGs listed in the NGC for LDL cholesterol
- 31 LPGs for hemoglobin A1c
- 27 LPGs for troponin

TABLE	1: Analytes Proposed for Addition to Subpart I
CLIA Regulation	Analytes
General Immunology § 493.927	Anti-HBs Anti-HCV C-reactive protein (high sensitivity)
Routine Chemistry § 493.931	B-natriuretic peptide (BNP) ProBNP Cancer antigen (CA) 125 Carbon dioxide Carcinoembryonic antigen Cholesterol, low density lipoprotein, direct measurement Ferritin Gamma glutamyl transferase Hemoglobin A1c Phosphorus Prostate specific antigen, total Total iron binding capacity (TIBC), direct measurement Troponin I Troponin T
Endocrinology § 493.933	Estradiol Folate, serum Follicle stimulating hormone Luteinizing hormone Progesterone Prolactin Parathyroid hormone Testosterone Vitamin B12
Toxicology § 493.937	Acetaminophen, serum Salicylate Vancomycin

# **Non-microbiology PT changes: Deleted analytes**

## •§493.931

-LDH isoenzymes

## •§493.93

- -Ethosuximide
- -Quinidine
- Primidone
- -Procainamide (and its metabolite, N-acetyl procainamide)

## **Criteria for Acceptable Performance**

- Many limits changed from standard deviations to percentage-based limits.
- **Fixed Concentration** Units have been added to Fixed Percentage Units to address lower concentrations, for example:
  - Bilirubin total:  $\pm 20\%$  or  $\pm 0.4$  mg/dL (Common Ref Int: 1-1.2 mg/dL)
  - Thyroid-stimulating hormone: -±20% or ±0.2 mIU/L
  - Lithium:  $\pm 15\%$  or  $\pm 0.3$  mmol/L
- Hemoglobin A1C: Controversial 8% of the target. CAP (6%).
- PT referral, waived testing policy.

#### 2025 Criteria for Acceptable Performance

Analyte or test	Current CMS or CAP criteria for acceptable performance	New CMS or CAP criteria for acceptable performance to be implemented on January 1, 2025	Comments					
Alpha-fetoprotein (AFP)	Target value ± 3 SD	Target value ± 20%	Criteria changed					
**Cancer antigen (CA) 125	Currently offered in the Tumor Markers (TM) program with target value ± 3 SD	Target value ± 20%	New for this program as newly CMS regulated analyte for 2025.					
Carcinoembryonic antigen (CEA)	Target value ± 25% or ± 1.2 ng/mL (greater)	Target value ± 15% or ± 1 ng/mL (greater)	New CMS regulated analyte for 2025. *Criteria changed					
Cortisol	Target value ± 25%	Target value ± 20%	Criteria changed					
Ferritin	Target value ± 3 SD	Target value ± 20%	New CMS regulated analyte for 2025. *Criteria changed					
Folate, serum	Target value ± 3 SD	Target value ± 30% or ± 1 ng/mL (greater)	New CMS regulated analyte for 2025. *Criteria changed					
Human chorionic gonadotropin (hCG)	Target value ± 3 SD	Target value ± 18% or ± 3 mIU/mL (greater)	Criteria changed					
Immunoglobulin E (IgE)	Target value ± 3 SD	Target value ± 20%	Criteria changed					
Prostate-specific antigen (PSA), total	Target value ± 3 SD or ± 0.2 ng/mL (greater)	Target value ± 20% or ± 0.2 ng/mL (greater)	New CMS regulated analyte for 2025. *Criteria changed					
Prostate-specific antigen PSA, complexed (cPSA)	Target value ± 3 SD or ± 0.2 ng/mL (greater)	Target value ± 3 SD or ± 0.2 ng/mL (greater)	No change					
PSA, free	Target value ± 3 SD or ± 0.2 ng/mL (greater)	Target value ± 3 SD or ± 0.2 ng/mL (greater)	No change					
p2PSA	Educational	Educational	No change					
Prostatic acid phosphatase (PAP)	Target value ± 3 SD	Target value ± 3 SD	No change					
Triiodothyronine (T3)	Target value ± 3 SD	Target value ± 30%	Criteria changed					

#### Endocrinology

Endocrinology CLIA 2024		
Analyte or Test	NEW Criteria for AP	OLD AP
Cancer antigen (CA) 125	TV ± 20%	None
Carcinoembryonic antigen (CEA)	TV ± 15% or ± 1 ng/dL (greater)	None
Cortisol	TV ± 20%	TV ± 25%
Estradiol	TV ± 30%	None
Folate, serum	TV ± 1 ng/mL or ± 30% (greater)	None
Follicle stimulating hormone	TV ± 2 IU/L or ± 18% (greater)	None
Free throxine	TV ± 0.3 ng/dL or ± 15% (greater)	TV ± 3SD
Human chorionic gonadotropin	TV ± 18% or ± 3 mIU/mL (greater) or positive or negative	TV ± 3SD or positive or negative
Luteinizing hormone	TV ± 20%	None
Parathyroid hormone	TV ± 30%	None
Progesterone	TV ± 25%	None
Prolactin	TV ± 20%	None
Testosterone	TV ± 20 ng/dL or ±30% (greater)	None
T3 uptake	TV ± 18%	TV ± 3SD
Triiodothyronine	TV ± 30%	TV ± 3SD
Thyroid stimulating hormone	TV ± 20% or ± 0.2 mIU/L (greater)	TV ± 3SD
Thyroxine	TV ± 20% or ± 1.0 mcg/dL (greater)	Same
Vitamin B12	TV ± 25% or ± 30 pg/mL (greater)	TV ± 30%

# **Practical steps**

- Know the CLIA changes
- Train all your staff
- Register with approved PT program
- Revisit old validations
- Calibration/Linearity verification

## Calibration/Linearity verification

### **Linearity verification evaluation**

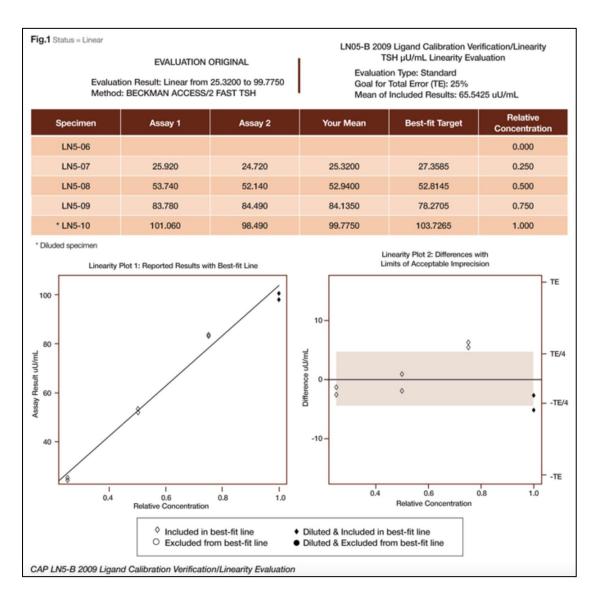
CAP Linearity evaluation results can be Linear, Nonlinear or Imprecise.

> Focus: Lab mean REa = TEa/4 or about 1SD.

#### **Calibration verification**

Linear and not Verified and not Linear or Verified.

> Focus: Peer target REa = TEa/2 or about 2SD



# **Improving accuracy**

- Error management
- Method comparison
- Recovery experiments
- Regression
- Hypothesis

## **Improving accuracy**

### Your method validation impacts your PT performance.

 Total allowable (TEa) for each analyte is published by CLIA and usually the same as the PT ALs

The TEa has 2 components: Systematic error allowable- (SEa) and Random error allowable (REa).

The TEa is the maximum amount of error allowed for your analytical assay experiments; both random and systematic. Basically, how much error is medically acceptable.

- Calculate the error in your system as: Total Analytical Error (TAE) = Bias + 1.96SD
- Copies of the list of the CLIA Acceptable performance limits of analytes can be found here.
- https://www.clinlabnavigator.com/clia-acceptable-test-performance-criteria.html

## Allowable systematic error/bias/recovery

	N Slope		Intercept	Error
Overall	6	1.034	-0.062	0.093 ng/dL (conc) or 6.5%

LINEAR within SEa of 0.143319 ng/dL (conc) or 10.0%

#### **Statistical Analysis**

				Percent		Reportable	
	Assigned	Pct	Mean	Recovery	Accuracy	Range	Linearity
Cal-01	0.00		0.000	100.0			Pass
Cal-02	0.55		0.550	100.0			Pass
Cal-03	0.95		0.960	101.1			Pass
Cal-04	2.00		1.885	94.2			Pass
Cal-05	2.98		3.230	108.4			Pass
Cal-06	6.21		5 975	96.2			Pass

See User's Specifications on the next page for Pass/Fail criteria

#### **Supporting Statistics**

0.43 ng/dL (conc) or 30.0%

33.33%

Corr Coef (R) 0.9952

Bias 0.052 (5.100 %)

X Mean ± SD 1.024 ± 0.656 Y Mean ± SD 1.076 ± 0.645

Std Dev Diffs 0.065

SubRange Bounds None

Points (Plotted/Total) 36/36

Outliers Not Tested

Scatter Plot Bounds None

It's safe to consider the CLIA AL as the TEa. Many labs do this.

Decide what % of TEa to allocate for SEa and REa.

CLIA SEa Budget is 25-50% of the TEa. In this example, 33% was used.

CLIA REa Budget is 16-25% of the TEa.

#### **User's Specifications**

Allowable Total Error Systematic Error Budget Allowable Systematic Error **Supporting Data** 

Analyst DW

11 Apr 2023 ng/dL

0.143319 ng/dL (conc) or 10.0% nits Reportable Range Value Mode

Date

Controls

0.25 to 6 ng/dL

Pre-Assigned FT4 Cal 234069 exp 30 Nov 2023

Reagent Calibrators Comment

# What if I obtain a poor regression statistics?

## **Regression Analysis**

	Deming	Passing-Bablok	Regular
Slope	1.206 (1.167 to 1.245)	1.108 (1.073 to 1.147)	1.200 (1.161 to 1.239)
Intercept	-8.14 (-13.58 to -2.69)	-1.02 (-1.82 to 0.55)	-7.61 (-13.05 to -2.17)
Std Err Est	12.69		12.67

95% Confidence Intervals are shown in parentheses

- 1. Check samples' integrity.
- 2. Increase sample size.
- 3. Justifiable elimination of outliers.
- 4. Hypothesis testing of method comparison experiments.

## **Hypothesis testing**

#### **Paired t-tests**

Method comparison – <u>same</u> samples performed using two different instruments or methods.

## **Unpaired t-tests**

Method comparison – <u>different</u> samples performed using two different instruments or methods.

Ho: There is no difference between the 2 means.

H1: There is a difference between the 2 means

The absolute t-statistic (magnitude) is LESS than T critical so, fail to reject the null hypothesis.

If the absolute t-value is greater than the critical value, you reject the null hypothesis.

The pValue is GREATER than the standard 0.05, so even if there was a difference, it is not significant. Simply, no significant difference between the two means.

The pValue is LESS than the standard 0.05, so even if there was a difference, there is a significant difference between the two means.

# **Best Practices For Proficiency Testing**

- The PT checklists
- Activity menu
- Evaluate bias
- Review PT relative distance graph
- Ungraded challenge: Exception codes, Participant summary
- Investigate PT failures thoroughly

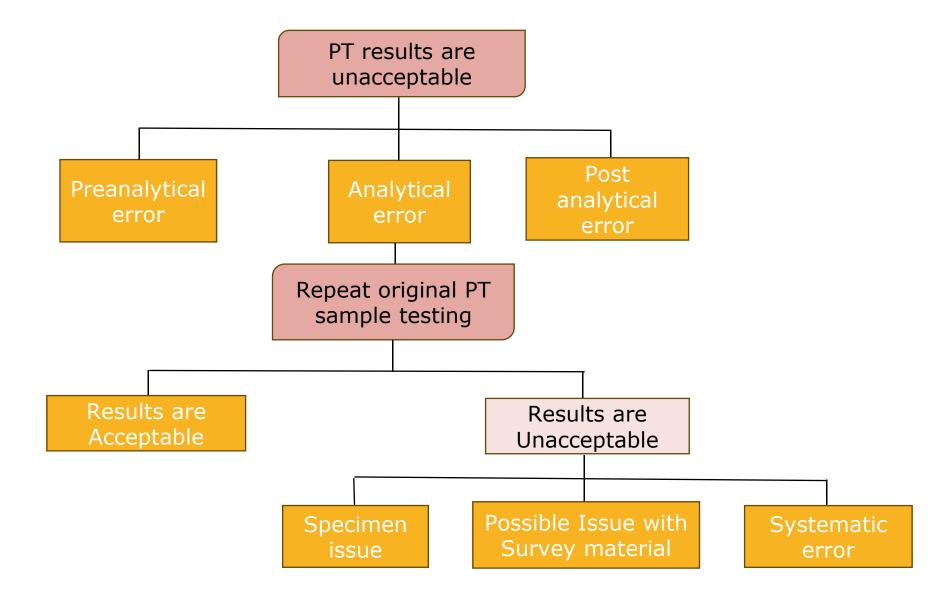
## **Activity menu and Checklist**

- Activity menu: Ensure that your test menu is update. Remove old tests, include new tests.
- Checklists: All commons, chemistry and toxicology, blood gases.
- Phase I: No serious risk on patient care.
- Phase II: Poses serious risk on patient care.
- COM.01100 Ungraded PT Challenges Phase II:
- COM.01200 Activity Menu Phase I:
- PT Attestation Statement Phase II
- COM.01700 PT and Alternative Performance Assessment Result Evaluation Phase II
- COM.01800 PT Interlaboratory Communication Phase II
- COM.01900 PT Referral Phase II

- **Albumin** and T3 need to be investigated for **persistent** + and bias respectively.
- Albumin CHM-01: SDI = +2.4 (>2.0). Establish a 2.0 SDI-investigate policy for the Lab.
- Alkaline phosphatase has several CHM-01, CHM-02, CHM-05: **SDI < -2.**
- Alkaline phosphatase current survey C-A 2019 does have significant NEGATIVE bias

Test		Е	valuation a	Plot of the	Plot of the Relative Distance of Your Results from						
Unit of Measure Peer Group		Your			No. of		Limits of A	cceptabilit		Targ	et as Percentages of allowed Deviation
Ter divap	Specimen	Result	Mean	S.D.	Labs	S.D.I	Lower	Upper	Grade	Survey	-100+100
Albumin	CHM-01	2.8	2.60	0.08	526	+2.4	2.3	2.9	Acceptable		07 - CO - C
g/dL	CHM-02	2.8	2.64	0.09	528	+1.8	2.3	3.0	Acceptable	C-A 2019	
DYE BINDING-BCG	CHM-03	5.2	4.89	0.19	527	+1.6	4.4	5.4	Acceptable	C-C 2018	
VITROS 5,1 FS/4600/560	CHM-04	1.5	1.51	0.06	524	-0.1	1.3	1.7	Acceptable	C-8 2018	
	CHM-05	2.7	2.60	0.08	522	+1.1	2.3	2.9	Acceptable		-100-90 -40 -40 -20 0 20 40 40 90 100
1							~		5)		
Alkaline Phosphatase	CHM-01	100	114.5	4.9	524	-2.9	80	149	Acceptable	1	
U/L	CHM-02	225	252.7	10.8	527	-2.6	176	329	Acceptable	C-A 2019	
VITROS 5,1 FS/4600/560	CHM-03	103	112.0	5.4	530	-1.7	78	146	Acceptable	C-C 2018	
VITROS/37 C	CHM-04	35	36.5	2.5	530	-0.6	25	48	Acceptable	C-B 2018	
	CHM-05	103	114.3	5.0	528	-2.3	80	149	Acceptable		-100 -90 -40 -40 -20 0 20 40 60 90 100
2						1			FE		
iiodothyronine (T3)	K-06	263.0	261.99	24.07	183	0.0	189.7	334.2	Acceptable	+	
ng/dL	K-07	65.0	69.99	8.84	180	-0.6	43.4	96.6	Acceptable	K-B 2024	
BECKMAN UNICEL DxI	K-08	285.0	321.07	26.83	182	-1.3	240.5	401.6	Acceptable		
	K-09	140.0	148.36	12.54	183	-0.7	110.7	186.0	Acceptable	K-C 2023	
	K-10	82.0	98.43	9.55	183	-1.7	69.7	127.1	Acceptable		-100 -80 -60 -40 -20 0 20 40 60 80 100
									•		

# **Investigate PT failures thoroughly**



## **Investigating failure**

- Gamma glutamyl Transferase: GGT
- CHM-02 failed (SDI: >3.0). Evaluate CHM-02 as failure.
- CHM-01, CHM-03, CHM-05 are (SDI: >2.0). Evaluate.
- Repeat test all 5 samples. If results are closer to target, investigate the cause of random error.
- If results don't improve, there is systematic error.
- Correlate with QC, look up patient report during the survey period to evaluate potential patient impact.

Test		E	valuation a	Plot of the Relative Distance of Your Results from							
Unit of Measure Peer Group		Your	olluhout-occide.		No. of	1	imits of A	cceptabilit	y Your	Targ	et as Percentages of allowed Deviation
	Specimen	Result	Mean	S.D.	Labs	S.D.I	Lower	Upper	Grade	Survey	-100+100
Gamma Glutamyl Trans	CHM-01	176	164.5	4.0	408	+2.9	152	177	Acceptable		AV 75 UB - 2H UB - 440 7-245
U/L	CHM-02	384	354.0	9.4	414	+3.2	325	383	Unacceptable	C-A 2019	
VITROS 5,1 FS/4600/560	CHM-03	192	179.2	4.7	414	+2.7	165	194	Acceptable	C-C 2018	
VITROS/37 C	CHM-04	55	52,3	1.6	414	+1.7	47	58	Acceptable	B 2018	
3	CHM-05	175	164.2	4.2	412	+2.6	151	177	Acceptable		x: Result is outside the acceptable limits

# **Ungraded evaluation**

- Evaluate exception Codes
- Use participant Summaries
- Mean is given for peer group
- Median for <10 labs</li>

_		
Eva	luatio	n

• K-06: Error 1.5% of median

K-06: Error 0% of median

K-06: Error 5.2% of median

K-06: Error 10% of median

K-06: Error 4% of median

Grading: (+/-3SD, Old CLIA)

• New CLIA: 20% or 0.2 mIU/L

E V A L U A T I ORIGINAL	ON		K-B 2024 Ligand-General											
Test		Ev	aluation and (	Comparative	Method Statistic		e Relative Distance of Your Results from							
Unit of Measure	1	Your		No. of	Limits of	Acceptability	Your	Targ	et as Percentages of allowed Deviation					
Peer Group	Specimen	Result	Mean S		S.D.I Lower	Upper	Grade	Survey	-100+100					
Thyroid Stim Hormone	K-06	13.80		7		Sc	ee Note [20]							
uIU/mL (mIU/L)	K-07	0.02		6		So	ee Note [20]							
SIEMENS IMMUL 2000/XPi	K-08	20.20		7		Sc	ee Note [20]	K-A 2024						
	K-09	4.02		7		So	ee Note [20]							
	K-10	0.65	•	7		Se	ee Note [20]		-100 -80 -60 -40 -20 0 20 40 60 80 100					

### **Participant Summary**

Thyroid Stimulating Hormone (TSH) - ulU/mL (mlU/L)		K-06				K-07	7		K-08					K-09				K-10			
METHOD	N	MEAN	SD	CV%	N	MEAN	SD	CV%	N	MEAN	SD	CV%	N	MEAN	SD	CV%	N	MEAN	SD	CV%	
ABBOTT ALINITY CI SER	323	11.357	0.458	4.0	288	0.020	0.000	0.0	320	15.673	0.592	3.8	323	3.799	0.142	3.7	326	0.533	0.022	4.2	
ABBOTT ARCHITECT i	189	11.797	0.537	4.6	171	0.020	0.000	0.0	188	16.357	0.746	4.6	188	3.930	0.187	4.8	187	0.548	0.026	4.8	
BECKMAN ACCESS,LXi,DxC	143	12.432	0.532	4.3	140	0.020	0.002	12.1	147	17.413	0.800	4.6	146	4.054	0.175	4.3	145	0.592	0.026	4.3	
BECKMAN UNICEL Dxl	328	12.070	0.556	4.6	314	0.020	0.001	7.5	325	16.838	0.796	4.7	329	3.956	0.194	4.9	327	0.584	0.026	4.4	
MINDRAY CL-SERIES	15	17.321	0.788	4.5	15	0.027	0.005	16.7	14	24.181	0.669	2.8	15	5.371	0.153	2.8	15	0.826	0.014	1.6	
ROCHE COBAS e411	74	13.080	0.593	4.5	72	0.038	0.005	13.5	74	17.944	0.751	4.2	74	4.516	0.222	4.9	74	0.771	0.040	5.2	
ROCHE COBAS e600 SER	273	13.084	0.376	2.9	266	0.040	0.003	8.0	271	17.984	0.498	2.8	275	4.540	0.126	2.8	272	0.770	0.021	2.7	
ROCHE e801/e402	413	12.446	0.322	2.6	400	0.046	0.006	14.0	412	17.178	0.442	2.6	413	4.312	0.113	2.6	412	0.740	0.020	2.7	
SIEMENS ADV CNTR XP/XPT	32	15.076	1.300	8.6	31	0.036	0.012	33.3	31	21.273	1.563	7.3	32	4.884	0.431	8.8	31	0.690	0.089	13.0	
SIEMENS ADV CNTR XP/XPT UL	38	14.678	0.446	3.0	38	0.034	0.006	16.1	39	20.431	0.784	3.8	38	4.732	0.154	3.2	39	0.651	0.025	3.8	
SIEMENS ATELLICA IM	274	14.517	0.596	4.1	277	0.032	0.008	26.3	272	20.377	0.806	4.0	274	4.675	0.201	4.3	275	0.637	0.029	4.6	
SIEMENS DIMENSION EXL	80	9.548	0.542	5.7	80	0.024	0.005	21.5	80	13.703	0.729	5.3	80	3.094	0.156	5.0	79	0.570	0.027	4.8	
SIEMENS DIMENSION VISTA	103	9.479	0.336	3.5	103	0.020	0.002	10.5	103	13.695	0.539	3.9	102	2.997	0.111	3.7	103	0.532	0.021	3.9	
SNIBE MAGLUMI SERIES	26	8.847	0.378	4.3	25	0.044	0.014	32.6	26	12.923	0.844	6.5	24	3.186	0.129	4.1	24	0.772	0.040	5.2	
TOSOH ST AIA-PACK	11	16.665	0.777	4.7	11	0.038	0.006	15.8	11	23.025	1.176	5.1	11	5.565	0.268	4.8	11	0.796	0.038	4.8	
VITROS 36/56/76,ECi/Q	259	18.959	0.655	3.5	202	0.025	0.009	34.4	259	26.470	0.985	3.7	259	5.943	0.205	3.5	262	0.600	0.030	4.9	
VITROS IMMUNODIAG TSH3	10	15.413	0.894	5.8	10	0.027	0.008	30.5	10	21.615	1.445	6.7	10	4.932	0.220	4.5	10	0.640	0.035	5.4	
DATA FOR GROUPS OF 3-9	N	MEDIAN	MIN	MAX	N	MEDIAN	MIN	MAX	N	MEDIAN	MIN	MAX	N	MEDIAN	MIN	MAX	N	MEDIAN	MIN	MAX	
BECKMAN DXI 9000 ACCESS	5	13.84	10.29	14.27	5	0.02	0.02	0.02	5	19.10	13.97	20.89	5	4.36	2.99	4.61	5	0.67	0.40	0.74	
SIEMENS ADV CNTR CP UL	4	14.34	13.82	15.40	4	0.03	0.03	0.04	4	21.42	18.79	22.15	4	4.74	4.24	4.91	4	0.63	0.59	0.67	
SIEMENS ATELLICA CI	7	14.19	12.95	14.89	7	0.03	0.02	0.04	7	18.43	17.96	20.37	7	4.56	4.06	4.75	7	0.61	0.54	0.64	
SIEMENS DIMENSION HM	3	10.03	9.16	10.41	3	0.02	0.02	0.03	3	13.34	12.74	13.92	3	2.95	2.89	3.39	3	0.57	0.56	0.61	
SIEMENS IMMUL 2000/XPi	7	13.60	11.50	14.40	6	0.02	0.02	0.08	7	19.20	17.30	20.40	7	4.45	3.82	4.92	7	0.68	0.65	0.75	

# **PT Documentation**

- Document all investigations
- Document all evaluations
- 30 days limit
- PT audit

## Your first inspection: January 2025+

- Be ready for a potentially more stringent inspection.
- Review previous PT data for impacted analytes and re-assess with current acceptance limit.
- Review all validation records for these analytes.
- If they fall short of current limits, repeat at least accuracy/method compare with outside lab.
- Confirm your laboratory is assigned to the correct peer group.
- Mark the shipping dates for proficiency test samples on the calendar.
- Review/enter/verify checklist, Avoid specimen handling and clerical errors; submit results by the due date.
- Review standard deviation index (SDI) data on the evaluation supplied by the proficiency test provider.
- Keep your daily %CV from your day-to-day QCs below 1/3 of the acceptable limit (%).

## **Preparing for your first inspection in 2025**

#### Algorithm for evaluating SDIs

- 1. If no more than 1 of the 5 SDIs exceeds the same (+1 or -1) SDI limit, significant error is unlikely and further scrutiny is not needed.
- 2. If 2 or more SDIs exceed the same (+1 or -1) SDI limit, calculate the average SDI. If the average SDI is greater than 1.5, a significant systematic error is possible.
- 3. If the average SDI is less than 1.5, check whether 1 observation exceeds 3 SDI or the difference between the largest and smallest SDI exceeds 4.0. If either of these conditions exists, a significant random error is likely.

Algorithm developed by Cembrowski and colleagues

Source: Westgard

'The use of SDIs for many analytes is being phased out for percentages and/or concentrations instead. Ultimately, labs should pay attention to the newly published CLIA acceptance limits for each new or current analyte.' Based on biological variability data available.

#### Sources

- CLIA Website:
  - https://www.cms.gov/medicare/quality/clinicallaboratory-improvement-amendments
- CLIA Communications ListServ:
  - https://public.govdelivery.com/accounts/USCMS/ subscriber/new?topic\_id=USCMS\_12461
- Federal Register:
  - https://www.federalregister.gov/documents/2022 /07/11/2022-14513/clinical-laboratoryimprovement-amendments-of-1988-cliaproficiency-testing-regulations-related-to



